





childcareland.com













childcareland.com













childcareland.com













childcareland.com












childcareland.com













childcareland.com













childcareland.com










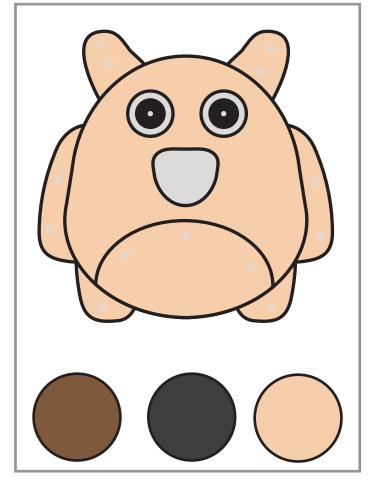


childcareland.com









childcareland.com

Monster Color Clips



Print on cardsock paper cut out and lamiante. Children clip the circle the matches the color of the monster. We used clothespins but you can also you large plastic paper clips.